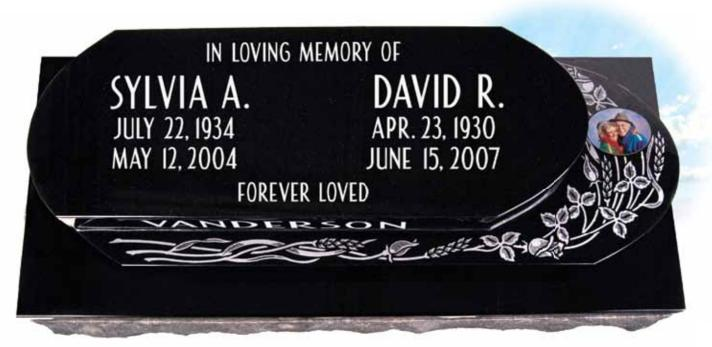


## REMORIALS LTD

Remembering Now & Forever


## **Pillows**



WHEAT, CULTIVATED ROSES • Model #CD760 • Top 3-0 x 1-0 x 6/8 • Design #06-1014 - shadow tone; suitable for this model only • Font: Remod - all shallow sunk, including family name on back • P/L: Dynasty Collection

Illustrated with a colour porcelain photo (size 2<sup>3</sup>/<sub>4</sub>" x 3<sup>1</sup>/<sub>2</sub>"), as an additional option.





**PRAIRIE FARM SCENE, WHEAT SPRAYS** • Model #CD760 • Top 3-0 x 1-0 x 6/8 • Design #07-1062 – shadow tone; suitable for this model only • Font: Optima – all shallow sunk • P/L: Dynasty Collection



**CULTIVATED ROSES** • Model #770 • Top 3-0 x 1-0 x 5/8 • Design #82-429 – shadow tone; suitable for Pillows 3-0 x 1-0 and larger • Font: Modified Roman, Raised • Heading & Epitaph: shallow sunk • Balance: raised in flashed panels • P/L: Pillows







**CAMPING & CANOEING SCENE** • Model #770 • Top 3-0 x 1-0 x 5/8 • Design #08-1108 – shadow tone; suitable for Polish 3 and Polish 5 Pillows, 3-0 x 1-0 x 5/8 and larger • Font: Chapel – all shallow sunk • P/L: Pillows

Illustrated with a Crest, "sapphire blue" vase as an additional option.





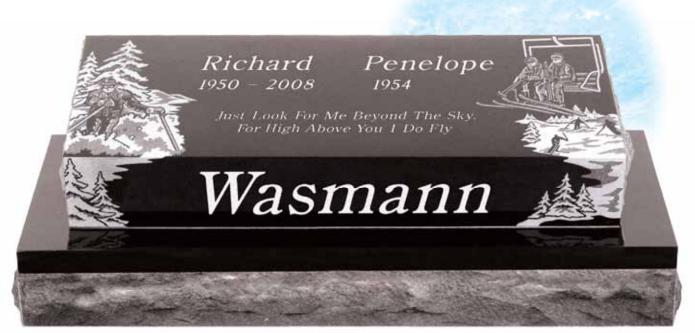


**BUCK & DOE STANDING IN MEADOW** • Model #770 • 3-0 x 1-0 x 8/5 • Design #08-1109 – laser etched; suitable for all Pillows • Font: Europia – all laser etched • P/L: Pillows

Illustrated with a matching, Remco Black Granite base as an additional option.







**SKIING SCENE** • Model #770 • Top 3-0 x 1-0 x 5/8 • Design #08-1105 – shadow tone; suitable for Polish 3 and Polish 5 Pillows, 3-0 x 1-0 and larger • Font: Italic – all shallow sunk • P/L: Pillows

Illustrated with a matching, Remco Black Granite base as an additional option.



WHEAT, CULTIVATED ROSE • Model #770 • Top 3-0 x 1-0 x 5/8 • Design #08-1131 – shadow tone; suitable for Polish 3 and Polish 5 Pillows, 3-0 x 1-0 x 5/8 and larger • Font: Southern – all shallow sunk • P/L: Pillows

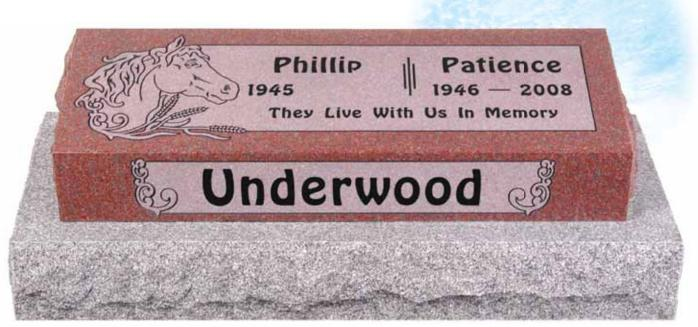






**CULTIVATED ROSES** • Model #770 • Top 3-0 x 1-0 x 5/8 • Design #85-533 – shadow tone; suitable for Pillows 3-0 x 1-0 and larger • Font: Modified Roman, Raised • Heading: shallow sunk • Balance: raised in flashed panels • P/L: Pillows

Illustrated with a porcelain photo (size  $2^{3}/4'' \times 3^{1}/2''$ ), as an additional option.



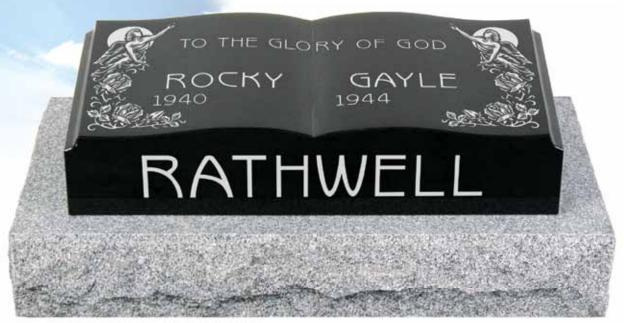
**HORSE'S HEAD WITH WHEAT** • Model #770 • Top 3-0 x 1-0 x 5/8 • Design #08-1103 – flat carved; suitable for Pillows 3-0 x 1-0 and larger • Font: Homebound – all deep sunk in flashed panels • P/L: Pillows







**GOLF SCENE** • Model #770 • Top 3-0 x 1-0 x 5/8 • Design #08-1106 – shadow tone; suitable for Pillows 3-0 x 1-0 and larger • Font: Common Gothic – all shallow sunk • P/L: Pillows



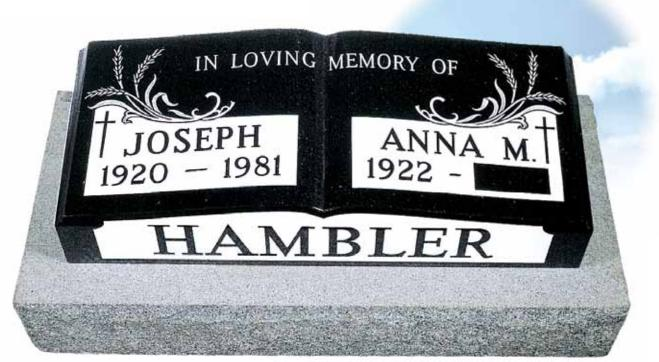
**ANGELS CLASPING ROSE PETALS WITH CULTIVATED ROSES** • Model #775 • Top 2-6 x 1-0 x 6/8 • Design: #06-986 – shadow tone; suitable for all Pillows 2-6 x 1-0 and larger • Font: Gothic Medium – all shallow sunk including family name on back • P/L: Pillows







**CULTIVATED ROSES** • Model #775 • Top 2-6 x 1-0 x 6/8 • Design #82-415 – shadow tone; suitable for Pillows 2-6 x 1-0 and larger • Font: Modified Roman – all shallow sunk • P/L: Pillows



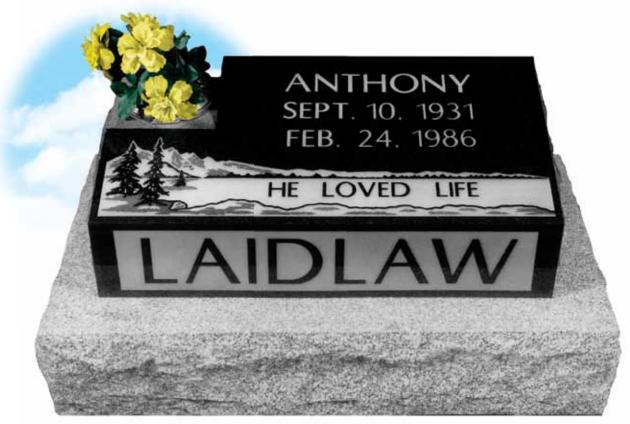
**LATIN CROSSES, WHEAT** • Model #775 • Top 2-6 x 1-0 x 6/8 • Design #82-433 – shadow tone; suitable for Pillows 2-6 x 1-0 and larger • Font: Modified Roman, Raised • Heading: shallow sunk • Balance: raised in flashed panels • P/L: Pillows







**WHEAT** • Model #779 • Top 2-6 x 1-0 x 5/8 • Design #87-608 – shadow tone; suitable for Pillows 2-6 x 1-0 and larger • Font: Optima • Family Name & Epitaph: raised in flashed panels • Balance: shallow sunk • P/L: Pillows



**LAKE SCENE** • Model #799 • Top 2-0 x 1-0 x 5/8 • Design #87-611 – shadow tone, suitable for Pillows 2-0 x 1-0 and larger • Font: Optima • Epitaph: raised in flashed area • Family Name: raised in flashed panel • Balance: shallow sunk • P/L: Pillows







**DOUBLE HEART** • Model #784 • Top 2-6 x 1-0 x 5/8 • Design #83-472 – flashed area and shallow sunk line; suitable for this model only • Font: Modified Roman, Raised • Epitaph: raised in flashed area • Family Name: raised in flashed panel • Balance: shallow sunk • P/L: Pillows



**HEART PANEL, ROSE LEAVES** • Model #804 • Top 2-0 x 1-0 x 5/8 • Design #94-724 – shadow tone, suitable for this model only • Font: Caligraphy • Epitaph: Common Gothic – raised in flashed panel • Balance: shallow sunk • P/L: Pillows



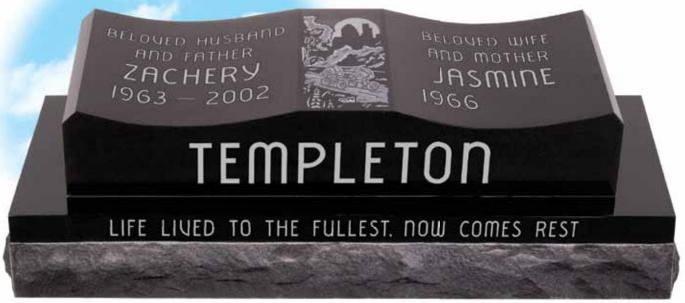




This model includes the design on both ends.



Close-up of design on top surface.



**COUPLE BIKING THROUGH CITY PARK, SUMMER FLOWERS ON ENDS** • Model #CD730 • Top 3-0 x 1-0 x 6/8 • Design #04-898 – shadow tone; suitable for this model only • Font: Vermarco – all shallow sunk • P/L: Dynasty Collection

Illustrated with lettering on base as an additional option.







This model includes the design on both ends.



Close-up of design on top surface.




**CALLA LILIES, TRAILING LOBELIA** • Model #CD730 • Top 3-0 x 1-0 x 6/8 • Design #08-1112 – shadow tone; suitable for this model only • Font: Recen • Family Name: double outline flashed; front and back • Balance: shallow sunk • P/L: Dynasty Collection



View of back







**PRAIRIE FARM SCENE** • Model #CD710 • Top 2-6 x 1-0 x 6/8 • Design #06-1030 – shadow tone; suitable for this model only • Font: Vermarco – all shallow sunk • P/L: Dynasty Collection








WHEAT SPRAY, BUTTERFLIES, DAY LILY • Model #CD710 • Top 2-6 x 1-0 x 6/8 • Design #06-1027 – shadow tone; suitable for this model only • Font: Remod – all shallow sunk • P/L: Dynasty Collection







**PANSIES & WHEAT WITH WEDDING RINGS** • Model #CD810 • Top 2-6 x 1-0 x 6/8 • Design #07-1034 – shadow tone; suitable for all Polish 3 and Polish 5 Pillows, 2-6 x 1-0 x 5/8 and larger • Font: Remod, Europia • Marriage Date: Europia – raised in flashed area • Balance: Remod – shallow sunk • P/L: Dynasty Collection

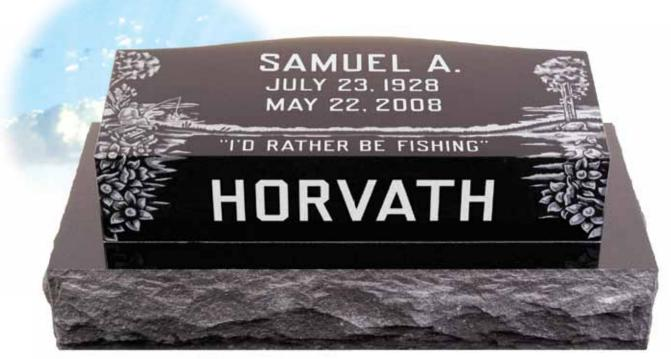


**HIBISCUS & HUMMINGBIRDS** • Model #CD810 • Top 2-6 x 1-0 x 6/8 • Design #07-1032 – shadow tone; suitable for this model only • Font: Chapel – all shallow sunk • P/L: Dynasty Collection

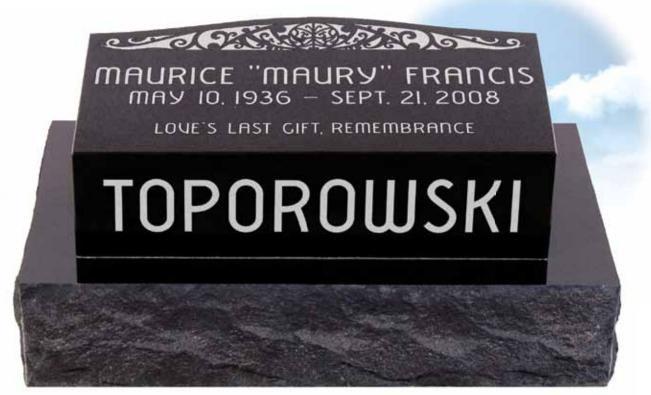
Illustrated with two Crest, "silver grey" vases as an additional option.








FISHING SCENE #1 • Model #CD810 • Top 2-6 x 1-0 x 6/8 • Design #06-1016 – shadow tone, suitable for this model only • Font: Block – all shallow sunk • P/L: Dynasty Collection



**WROUGHT IRON TRIM** • Model #CD815 • Top 2-0 x 1-0 x 6/8 • Design #08-1124 – shallow sunk; suitable for this model only • Font: Vermarco – all shallow sunk • P/L: Dynasty Collection








MARY & JESUS WITH LILIES • Model #CD815 • Top 2-0 x 1-0 x 6/8 • Design #08-1118 – shadow tone, suitable for all styles 2-0 x 1-0 and larger • Font: Modified Roman – all shallow sunk • P/L: Dynasty Collection

Illustrated with two, Italian White Marble vases as an additional option.









**MANTLE MONUMENT** • Model #HG-017 • Design #08-1119 – laser tri tone, suitable for this model only • Font: Caligraphy – all laser etched • P/L: with Model #780, Pillows

Illustrated with a colour porcelain photo, (size  $2\frac{1}{2}" \times 3\frac{1}{8}"$ ), as an additional option.

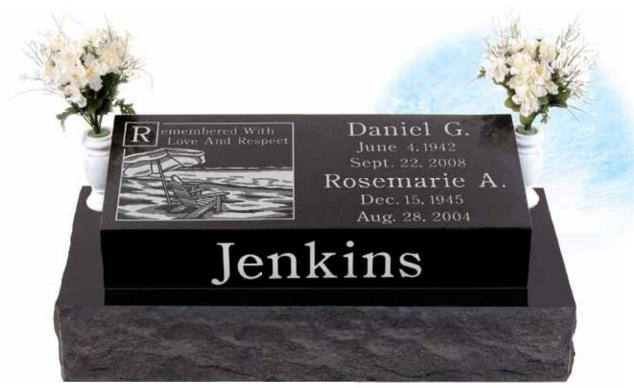


**ORCHID & FERN** • Model #780 • Top 2-6 x 1-0 x 5/8 • Design #06-1018 – shadow tone; suitable for Polish 3 and Polish 5 Pillows, 2-6 x 1-0 x 5/8 and larger • Font: Caligraphy – all shallow sunk • P/L: Pillows

Illustrated with a matching, Remco Blue Granite base and two, Italian White Marble vases, as additional options.







**BEACH SCENE** • Model #780 • Top 2-6 x 1-0 x 5/8 • Design #07-1049 – shadow tone; suitable for this model only • Font: Recen – all shallow sunk • P/L: Pillows

Illustrated with a matching Remco Black Granite base and Italian White Marble vases as additional options.



**WAGON WHEEL, FENCE POST** • Model #780 • Top 2-6 x 1-0 x 5/8 • Design #08-1111 – shadow tone; suitable for this model only • Font: Block – all shallow sunk • P/L: Pillows

Illustrated with two, Italian White Marble vases, as an additional option.







**WHEAT, SUNSET** • Model #780 • Top 2-6 x 1-0 x 5/8 • Design #77-292 – shadow tone; suitable for Pillows 2-6 x 1-0 and larger • Font: Modified Roman, Raised • Family Name & Epitaph: raised in flashed panels • Balance: shallow sunk • P/L: Pillows



**GUARDIAN ANGEL WITH LATIN CROSS & CULTIVATED ROSES** • Model #780 • Top 2-6 x 1-0 x 5/8 • Design #06-987 – shadow tone; suitable for Pillows 2-6 x 1-0 and larger • Font: Chapel – all shallow sunk • P/L: Pillows Illustrated with a Medallion, "ebony" vase with "praying hands emblem" suitable for the left side, as an additional option.







**CRUCIFIX** • Model #780 • Top 2-6 x 1-0 x 5/8 • Design #82-432 – shadow tone; suitable for all styles 2-6 x 1-0 and larger • Font: Modified Roman, Raised • Family Name: raised in a flashed panel • Balance: shallow sunk • P/L: Pillows



**NATURE SCENE WITH LOON** • Model #780 • Top 2-6 x 1-0 x 5/8 • Design #08-1130 – shadow tone; suitable for Polish 3 and Polish 5 Pillows 2-6 x 1-0 x 5/8 and larger • Font: Vermarco – all shallow sunk • P/L: Pillows







WHEAT, OATS, BARLEY • Model #781 • Top 2-6 x 1-0 x 5/8 • Design #74-117 – flat carved; suitable for Pillows 2-6 x 1-0 and larger • Font: Modified Roman – all deep sunk in flashed panels • P/L: Pillows



**PANSIES, BOOK PANEL** • Model #781 • Top 2-6 x 1-0 x 5/8 • Design #82-431 – shadow tone; suitable for Pillows 2-6 x 1-0 and larger • Font: Modified Roman, Raised • Epitaph & Family Name: shallow sunk • Balance: raised in flashed panel • P/L: Pillows

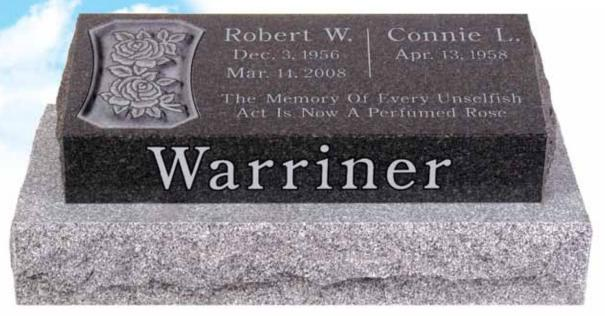






**LOVE BIRDS ON A DOGWOOD BRANCH** • Model #781 • Top 2-6 x 1-0 x 5/8 • Design #06-1031 – flat carved; suitable for all styles 2-6 x 1-0 and larger • Font: Recen – all deep sunk in flashed panels • P/L: Pillows

Illustrated with a matching Remco Mountain Rose Granite base and a Medallion, "bronze" vase with "In God's Care" emblem, as additional options.



**CULTIVATED ROSES** • Model #781 • Top 2-6 x 1-0 x 5/8 • Design #06-1022 – shadow tone over a deeply sunk background; suitable for all styles 2-6 x 1-0 and larger • Font: Recen • Family Name: double outline flashed • Balance: shallow sunk • P/L: Pillows







**LATIN CROSS, PRAYING HANDS & ROSARY** • Model #781 • Top 2-6 x 1-0 x 5/8 • Design #91-662 – flat carved; suitable for Pillows 2-6 x 1-0 and larger • Font: Remod – all deep sunk in flashed panels • P/L: Pillows



**MENORAH, STAR OF DAVID** • Model #781 • Top 2-6 x 1-0 x 5/8 • Design #00-770 – shallow sunk; suitable for Pillows 2-6 x 1-0 and larger • Font: Hebrew, Modified Roman – all shallow sunk • P/L: Pillows








**FISHING SCENE #2** • Model #781 • Top 2-6 x 1-0 x 5/8 • Design #06-1021 – shadow tone; suitable for Polish 3 and Polish 5 Pillows, 2-6 x 1-0 x 5/8 and larger • Font: Bauhaus – all shallow sunk • P/L: Pillows


A colour porcelain photo (size  $3\frac{1}{2}'' \times 4\frac{3}{4}''$ ) is illustrated as an additional option.



**BASEBALL SCENE** • Model #781 • Top 2-6 x 1-0 x 5/8 • Design #08-1107 – flat carved; suitable for Pillows 2-6 x 1-0 and larger • Font: Block • Family Name: double outline polished in a flashed panel • Balance: deep sunk in flashed panels • P/L: Pillows







**WHEAT** • Model #801 • Top 2-0 x 1-0 x 5/8 • Design #86-562 – shadow tone; suitable for Pillows 2-0 x 1-0 and larger • Font: Modified Roman, Raised • Family Name: raised in a flashed panel • Balance: shallow sunk • P/L: Pillows

Illustrated with a matching Remco Black Granite base as an additional option.



**IVY** • Model #801 • Top 2-0 x 1-0 x 5/8 • Design #91-666 – shadow tone; suitable for Pillows 2-0 x 1-0 and larger • Font: Europia – all shallow sunk • P/L: Pillows







**PRAIRIE GRAIN ELEVATOR SCENE** • Model #801 • Top 2-0 x 1-0 x 5/8 • Design #08-1110 – shadow tone; suitable for Polish 3 and Polish 5 Pillows, 2-0 x 1-0 x 5/8 and larger • Font: Europia • Family Name: raised in a flashed panel • Balance: shallow sunk • P/L: Pillows

Illustrated with a Crest, "sapphire blue" vase as an additional option.



LATIN CROSS, WILD ROSES • Model #801 • Top 2-0 x 1-0 x 5/8 • Design #82-456 – shadow tone; suitable for Pillows 2-0 x 1-0 and larger • Font: Modified Roman, Raised • Family Name: raised in a flashed panel • Balance: shallow sunk • P/L: Pillows








**DOGWOOD** • Model #801 • Top 2-0 x 1-0 x 5/8 • Design #91-664 – shadow tone; suitable for Pillows 2-0 x 1-0 and larger • Font: Europia, Modified Roman • Europia: shallow sunk • Family Name: Modified Roman, double outline flashed • P/L: Pillows



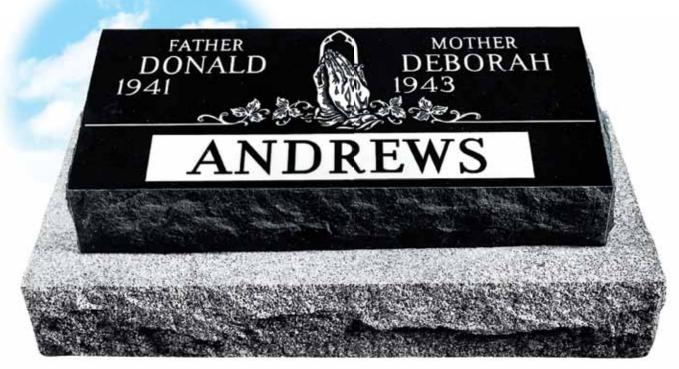
LAKE, SUNSET SCENE • Model #801 • Top 2-0 x 1-0 x 5/8 • Design #91-661 – shadow tone; suitable for Pillows 2-0 x 1-0 and larger • Font: Optima • Epitaph: raised in flashed area • Family Name: raised in flashed panel • Balance: shallow sunk • P/L: Pillows







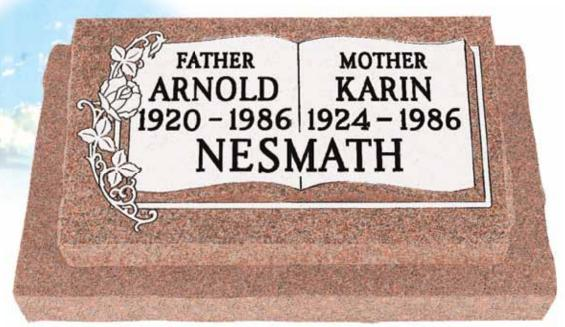
**MOUNTAIN SCENE** • Model #805 • Top 2-6 x 1-6 x 4/6 • Design #86-566 – shadow tone; suitable for all styles 2-2 x 1-2 and larger • Font: Modified Roman, Raised • Heading: raised in a flashed panel • Balance: shallow sunk • P/L: Pillows



**HANDS IN PRAYER, ROSE LEAVES** • Model #805 • Top 2-6 x 1-6 x 4/6 • Design #67-22 – shadow tone; suitable for all styles 2-2 x 1-2 and larger • Font: Modified Roman, Raised • Family Name: raised in flashed panel • Balance: shallow sunk • P/L: Pillows







**CULTIVATED ROSE, BOOK PANEL** • Model #807 • Top 2-2 x 1-2 x 3/6 • Design #86-570 – flat carved; suitable for all styles 2-2 x 1-2 and larger • Font: Modified Roman – all deep sunk in flashed panel • P/L: Pillows

Illustrated with a matching Mountain Rose Granite base as an additional option.



**RESTORED VINTAGE CAR** • Model #807 • Top 2-2 x 1-2 x 3/6 • Design #07-1057 – flat carved; suitable for all styles 2-2 x 1-2 and larger • Font: Remod – all deep sunk in flashed panel • P/L: Pillows


Illustrated with an extended base and a Crest, "ebony" vase as additional options.







**MANTLE MONUMENT** • Model #HG-018 • Top 1-0 x 0-9 x 0-1 • Design #08-1120 – laser etched outline; suitable for this model only • Font: Chapel – all laser etched • P/L: with Model #807, Pillows



**EASTER LILIES, BIBLE WITH LATIN CROSS** • Model #807 • Top 2-2 x 1-2 x 3/6 • Design #07-1041 – flat carved; suitable for Pillows and Flat Markers 2-2 x 1-2 and larger • Font: Chapel – all deep sunk in flashed panel • P/L: Pillows







HANDS IN PRAYER • Model #809 • Top 1-8 x 1-0 x 4/6 • Design #82-441 – shadow tone; suitable for all styles 1-8 x 1-0 and larger • Font: Modified Roman, Raised • Heading: raised in flashed panel • Balance: shallow sunk • P/L: Pillows



## **CULTIVATED ROSES, BOOK PANEL** • Model #809 • Top 1-8 x 1-0 x 4/6 • Design #82-442 – shadow tone; suitable for all styles 1-8 x 1-0 and larger

Font: Modified Roman, Raised
Epitaph: shallow sunk
Balance: raised in flashed panel
P/L: Pillows

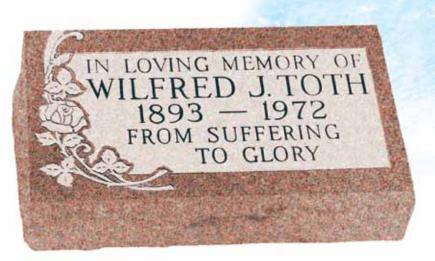


**LATIN CROSS, WHEAT** • Model #809 • Top 1-8 x 1-0 x 4/6 • Design #70-70 – shadow tone; suitable for all styles 1-8 x 1-0 and larger • Font: Modified Roman – all shallow sunk

P/L: Pillows







**CULTIVATED ROSE** • Model #825 • 1-8 x 1-0 x 4/6 • Design #74-126 – flat carved; suitable for all styles 1-8 x 1-0 and larger • Font: Modified Roman – all deep sunk in flashed panel • P/L: Sloping Markers



**WHEAT** • Model #825 • 1-8 x 1-0 x 4/6 • Design #74-125 – flat carved; suitable for all styles 1-8 x 1-0 and larger • Font: Modified Roman – all deep sunk in flashed panels • P/L: Sloping Markers



